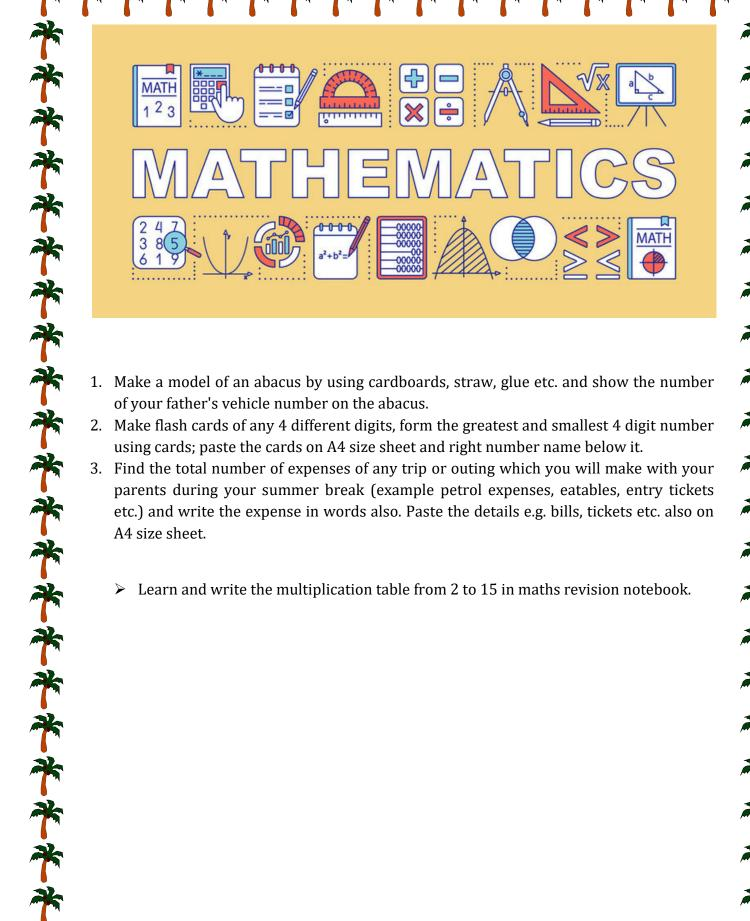
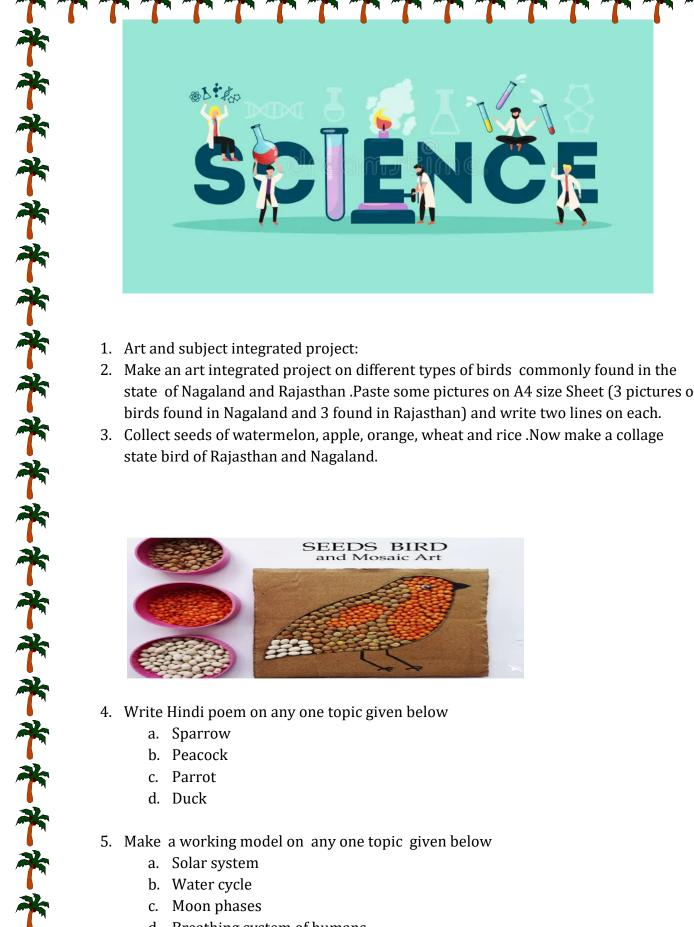


- 1. Visit a zoo. List and write the names of animals and birds that you like the most in A-4 size sheet and decorate it. You can also click pictures of your visit along with your family members and paste them on A-4 size sheet.(At least 10 animals)
- 2. Paste a picture of one famous writer of Nagaland and Rajasthan and also write few lines about them on an A4 size sheet.
- 3. Prepare a chart on the following topics:
 - 'Nouns' (Roll no 1 to 12)
 - 'Verbs' (Roll no 13 to 24)
 - 'Prepositions' (Roll no. 24 to 36)
 - 'Antonyms' (37 to rest all)
 - Do page no: 1 to 15 in cursive handwriting book.





- 1. Make a model of an abacus by using cardboards, straw, glue etc. and show the number of your father's vehicle number on the abacus.
- 2. Make flash cards of any 4 different digits, form the greatest and smallest 4 digit number using cards; paste the cards on A4 size sheet and right number name below it.
- 3. Find the total number of expenses of any trip or outing which you will make with your parents during your summer break (example petrol expenses, eatables, entry tickets etc.) and write the expense in words also. Paste the details e.g. bills, tickets etc. also on A4 size sheet.
 - Learn and write the multiplication table from 2 to 15 in maths revision notebook.



- 1. Art and subject integrated project:
- 2. Make an art integrated project on different types of birds commonly found in the state of Nagaland and Rajasthan .Paste some pictures on A4 size Sheet (3 pictures of birds found in Nagaland and 3 found in Rajasthan) and write two lines on each.

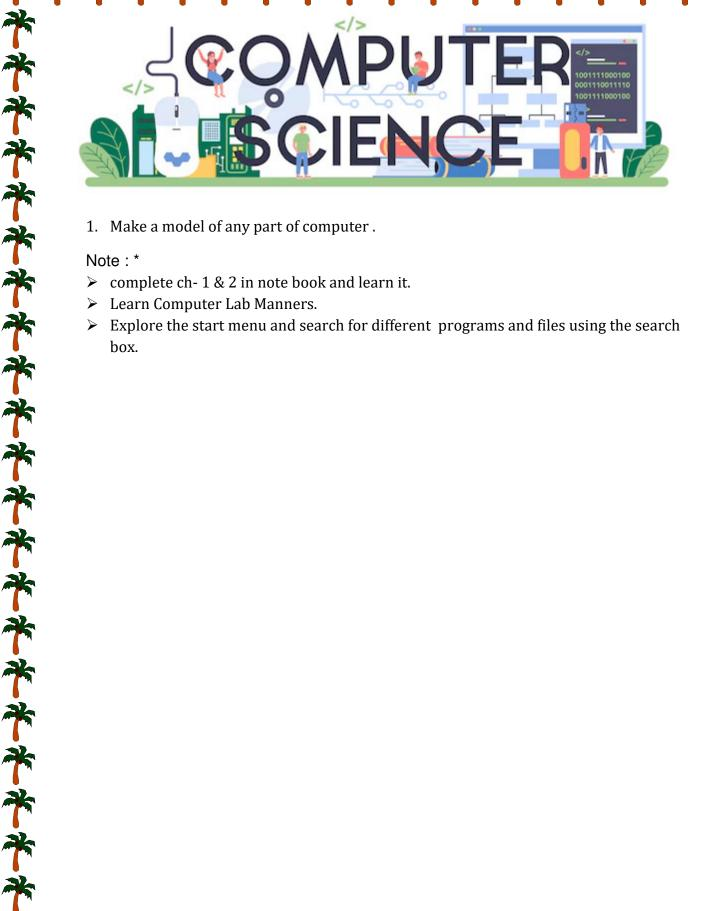
3. Collect seeds of watermelon, apple, orange, wheat and rice . Now make a collage state bird of Rajasthan and Nagaland.



- 4. Write Hindi poem on any one topic given below
 - a. Sparrow
 - b. Peacock
 - c. Parrot
 - d. Duck
- 5. Make a working model on any one topic given below
 - a. Solar system
 - b. Water cycle
 - Moon phases
 - Breathing system of humans

- 1. Prepare any one model of:
 - a. Compass
 - b. Solar System
 - c. Water cycle
- Please go through the videoes for more clarity https://youtu.be/NCYpM IEbNY?feature=shared https://youtu.be/-hMbfLV7En4?si=aLNy8MIdgb5RyuIr
- 2. Art Integrated Project Prepare a collage on A3 size sheet present integration between Rajasthan and Nagaland. You may paste pictures/draw and write about food, dresses, festivals, etc. found in Rajasthan and Nagaland.

- 3. Do Reflection Worksheets and paste in revision copy.
- 4. Learn Chapter 1,2 and 3



1. Make a model of any part of computer.

Note: *

- > complete ch- 1 & 2 in note book and learn it.
- > Learn Computer Lab Manners.
- Explore the start menu and search for different programs and files using the search box.

इवल्डोस्नोर

1. A4 साइज शीट का प्रयोग करते हुए तीनों लिंगो के संज्ञा शब्दों के 12 चित्रों का एक कोलार्ज बनाइए।

2. पाठ 1,2,3 के शब्दार्थ याद कीजिये।
