


MAHESHWARI PUBLIC SCHOOL KALWAR ROAD

Summer Holiday Homework- 2024-25

Class IV



Summer, Summer, Its almost here, Time for fun,
And swimming gear, Trips to the
beach, Are always such fun, Along with
baseball, And games where we run
Summer, Summer, Is almost here, I can
hardly wait, Let's give a big CHEER!!





Dear Parents

Summer vacation is a time for fun and frolic, going out exploring new places, basking the sun, playing and much more. Time spent with the little ones is the most precious gift one can give as a parent, as an uncle, as an aunt or as a grandparent. These memories stay alive and refresh each one. The quality time and learning given to the child helps him/her cherish love and bond relations stronger. Just to spend more time with your child, we have planned some exciting activities that would help you connect with him/her. Let's together explore the new ways of creative learning.



Dear Students

Enjoy your holidays. Keep yourself occupied, healthy and happy. You can relax, rejuvenate and utilize time in creative and constructive ways. It's that time of the year where things can be learnt, tasks completed and energy recharged. So mpsites. Do remember the following:

*Take good care of your health by eating nutritious food and exercising regularly.

*Use magic words Sorry, Please, Thank You. They do wonders.

*Let your knowledgepedia be vast .

* Indulge yourself in meaningful activities.

一个个个个个个个个

*Let the summer breeze sail through your hair. ride, play, run, fly with the wings of happiness.

*Complete the work and activities assigned neatly and label with your name ,class and section, as they will be assessed.

*Try to converse in English with your parents in order to improve your fluency and confidence.

*Complete all the work done in books and notebooks till today in all the subjects.





- 1. A-3 साइज शीट का प्रयोग करते हए नागालैंड और राजस्थान के पर्यटन स्थलों का कॉलाज बनाइए।
- 2. A-3 साइज़ शीट का प्रयोग करते हए पाठ-3 (हमारी स्रक्षा) में आए सुरक्षा नियमों से संबंधित एक पोस्टर बनाइए।
- 3. स्लेख सरिता के पृष्ठ पूर्ण करें (पृष्ठ संख्या 4 से 20)।

4. व्याकरण पाठ-1 (भाषा और व्याकरण) पाठ-2 (वर्ण-विचार), पाठ-3(उच्चारण के आधार पर मात्रा अभ्यास) तथा धरोहर पाठ-1 (प्रार्थना) , पाठ-2 (मानव धर्म) , पाठ-3 (हमारी स्रक्षा) याद कीजिए I







Prepare any one model of:-

- 1. National Symbols of India (take help from chapter 14)
- 2. Major Landforms (take help from chapter 2 & 3) Please go through the video for more clarity --

https://youtu.be/4dO35onDGxg?feature=shared

- II. Make your own **atlas** by collecting different types of maps. (e.g. physical map, political map of India) compulsory for all. Please go through the video for more clarity -https://youtu.be/VGceBVcvGaQ?si=lCZ8eWZhP7VnpKbH
- III. Art Integrated Project - Prepare a Scrap Book or chart to present integration between Rajasthan and Nagaland. You may paste pictures/ draw and write about food, dresses, festivals and tourist places etc found in Rajasthan and Nagaland.
 - IV. Do Reflection Worksheets and paste in revision copy.
 - V. Learn Chapter 1,2 and 3



- 1. Read and watch English moral stories during holidays; you may utilize half an hour for this activity when you are at home. Find new words from stories and write in revision notebook with their meaning, synonyms, and antonyms.(approximately 30–40 words)
- Prepare an Art Integrated Project File comparing Nagaland and Rajasthan. You need to write about difference in any 3 areas (Capital, Language, Flora and Fauna, Festivals, Cuisine, Temples, Rivers, Tourist Places and Traditional dresses.
- Prepare a chart on following topics according to your Roll. Nos-

"Nouns.". (Rolls No. 1 to 10)

"Proper and common nouns." (Roll no. 11 to 20)

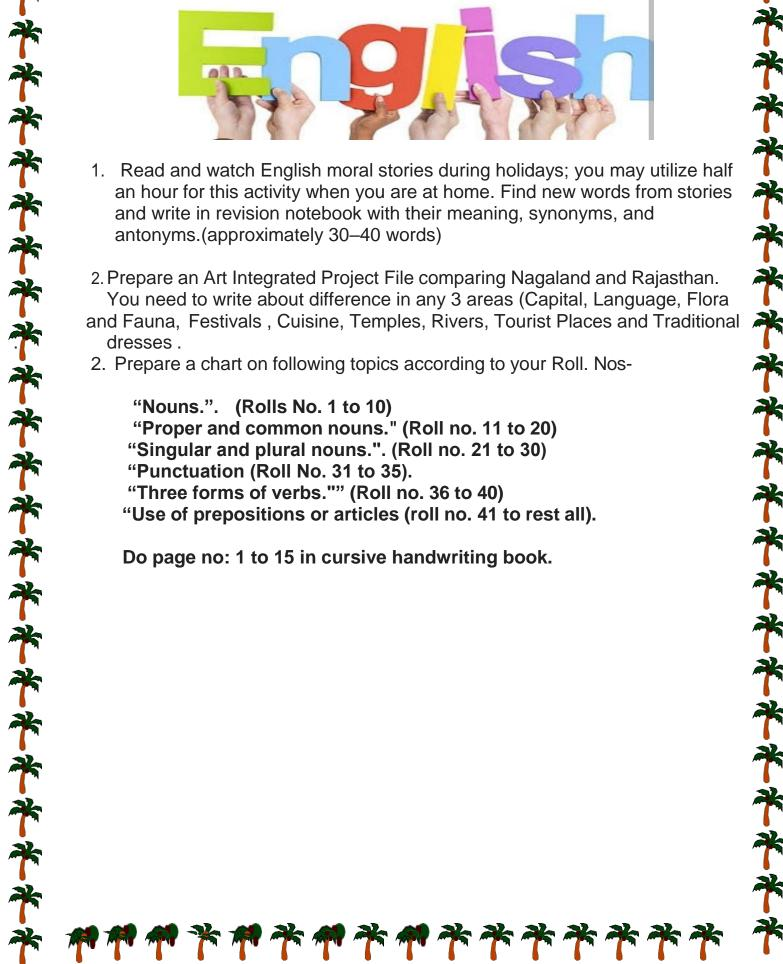
"Singular and plural nouns.". (Roll no. 21 to 30)

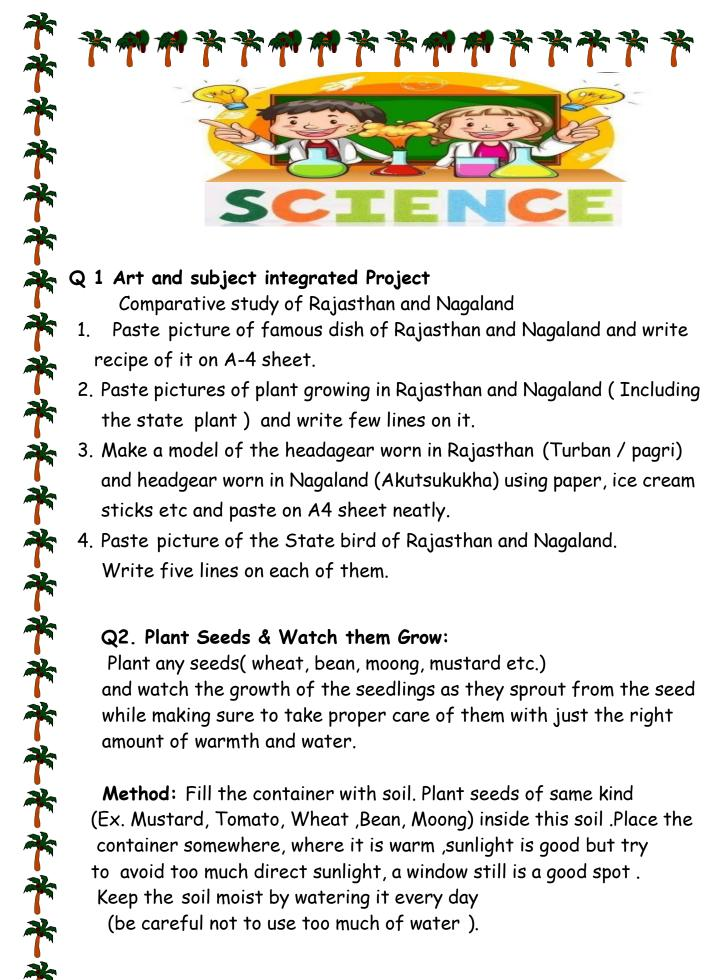
"Punctuation (Roll No. 31 to 35).

"Three forms of verbs."" (Roll no. 36 to 40)

"Use of prepositions or articles (roll no. 41 to rest all).

Do page no: 1 to 15 in cursive handwriting book.





Q 1 Art and subject integrated Project

Comparative study of Rajasthan and Nagaland

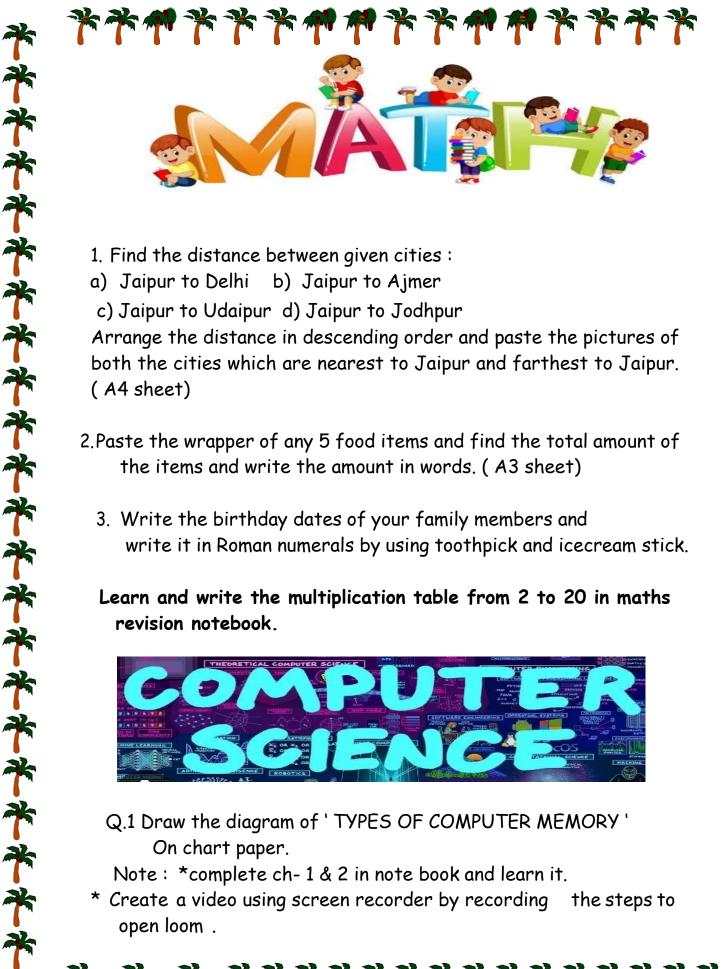
- Paste picture of famous dish of Rajasthan and Nagaland and write recipe of it on A-4 sheet.
- 2. Paste pictures of plant growing in Rajasthan and Nagaland (Including the state plant) and write few lines on it.
- 3. Make a model of the headagear worn in Rajasthan (Turban / pagri) and headgear worn in Nagaland (Akutsukukha) using paper, ice cream sticks etc and paste on A4 sheet neatly.
- 4. Paste picture of the State bird of Rajasthan and Nagaland. Write five lines on each of them.

Q2. Plant Seeds & Watch them Grow:

Plant any seeds (wheat, bean, moong, mustard etc.) and watch the growth of the seedlings as they sprout from the seed while making sure to take proper care of them with just the right amount of warmth and water.

Method: Fill the container with soil. Plant seeds of same kind (Ex. Mustard, Tomato, Wheat , Bean, Moong) inside this soil .Place the container somewhere, where it is warm , sunlight is good but try to avoid too much direct sunlight, a window still is a good spot. Keep the soil moist by watering it every day (be careful not to use too much of water).

Q.3) Prepare a working model (according to your second) 1. Vacuum cleaner (4A1) 2. Photosynthesis (4A2)	Q.3) Prepare a working model (according to your second) 1. Vacuum cleaner (4A1)	Q.3) Prepare a working model (according to your second) 1. Vacuum cleaner (4A1) 2. Photosynthesis (4A2) 3. Solar system working model (4A3) 4. Solar energy working model (4A4)	filling the table in	the given forma	ng out of the soil the t. Any other change
 Vacuum cleaner (4A1) Photosynthesis (4A2) 	 Vacuum cleaner (4A1) Photosynthesis (4A2) Solar system working model(4A3) Solar energy working model (4A4) 	 Vacuum cleaner (4A1) Photosynthesis (4A2) Solar system working model(4A3) Solar energy working model (4A4) 	day plant (in		
,			1. Vacuum clea 2.Photosyntha 3. Solar syste	aner (4A1) esis (4A2) em working mode	el(4A3)



- 1. Find the distance between given cities:
- a) Jaipur to Delhi b) Jaipur to Ajmer
- c) Jaipur to Udaipur d) Jaipur to Jodhpur Arrange the distance in descending order and paste the pictures of both the cities which are nearest to Jaipur and farthest to Jaipur. (A4 sheet)
- 2. Paste the wrapper of any 5 food items and find the total amount of the items and write the amount in words. (A3 sheet)
 - 3. Write the birthday dates of your family members and write it in Roman numerals by using toothpick and icecream stick.

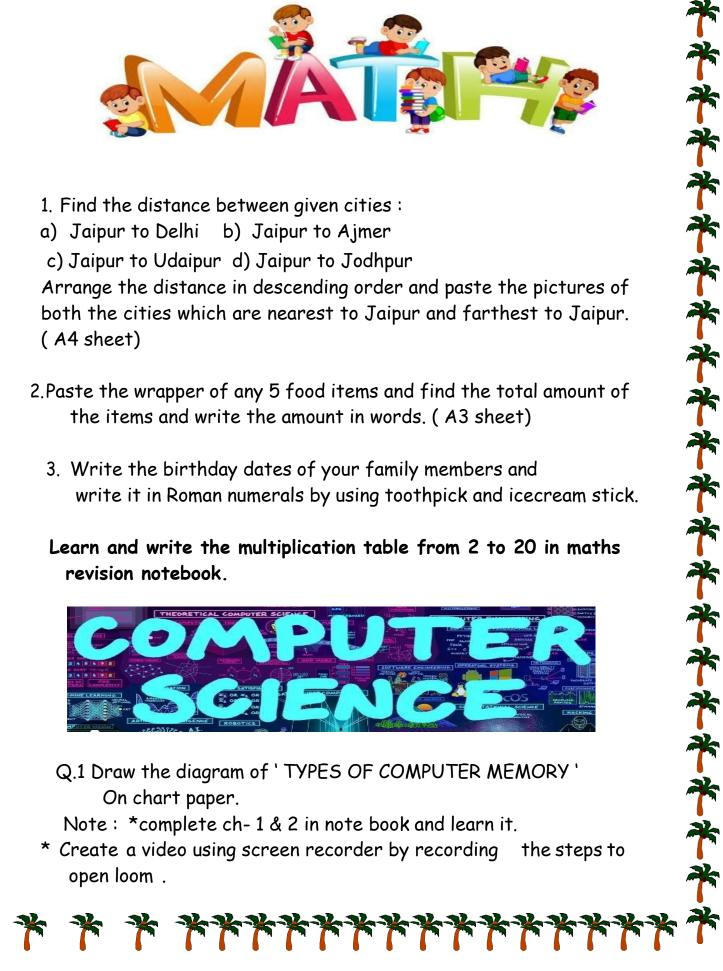
Learn and write the multiplication table from 2 to 20 in maths revision notebook.



Q.1 Draw the diagram of 'TYPES OF COMPUTER MEMORY' On chart paper.

Note: *complete ch-1 & 2 in note book and learn it.

* Create a video using screen recorder by recording the steps to open loom.





千米米米米米

千千千千千千千

- 1. A4 साइज़ की शीट का प्रयोग करते हुए नागालैंड और राजस्थान के खान-पान का कोलार्ज बनाइए।
- 2. अकारान्त पुल्लिंग, आकारान्त स्त्रीलिंग, अकारान्त नपुंसकलिंग के 10-10 शब्द याद कीजिए।



**** *****

***** *****